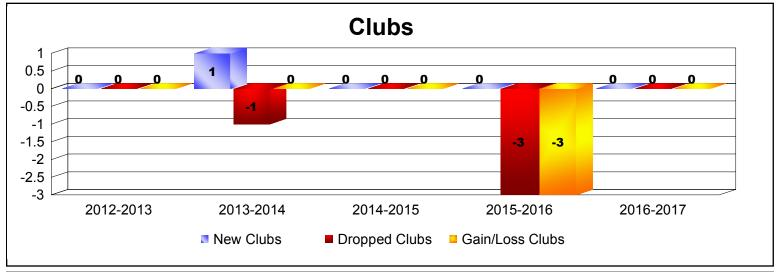
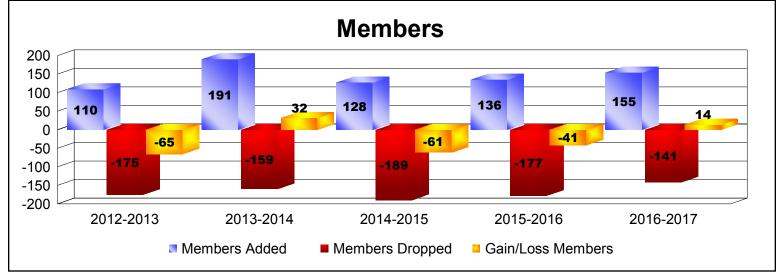
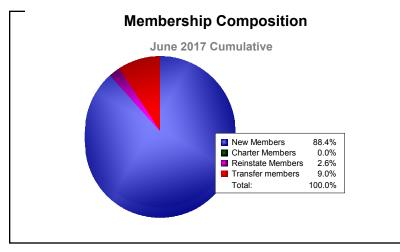
District 26 M7

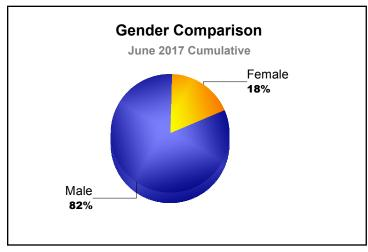
As of June 2017 Cumulative

Year	New Clubs	Dropped Clubs	Gain/ Loss Clubs	New Members	Charter Members	Reinstate Members	Transfer Members	Total Member Added	Total Members Dropped	Gain/ Loss Members
2012-2013	0	0	0	97	0	8	5	110	-175	-65
2013-2014	1	-1	0	136	45	4	6	191	-159	32
2014-2015	0	0	0	119	0	7	2	128	-189	-61
2015-2016	0	-3	-3	121	0	4	11	136	-177	-41
2016-2017	0	0	0	137	0	4	14	155	-141	14
Average	0	-1	-1	122	9	5	8	144	-168	-24









MBR0065 Page 1 of 1 7/21/2017 12:51:08PM